


INTRODUCTION

Welcome to the Blood of the Innocent Battlemap Tiles & Tokens Pack. This document contains a large number of connectable tiles that you can use when playing Blood of the Innocent, or any other Savage Worlds game for that matter! The tiles are categorized into sets: Abandoned Camp, Open Jungle, Tribal Village, and Temple of Blood. Print off the tiles you need (some of the maps need more than 1 of a specific tile) and glue them onto 7" x 7" cardboard backs. When your heroes have an encounter, layout the tiles in any manner that you wish (see our suggestions on the next few pages).

You may also wish to print out the 1" Tokens for your game, or you can use your own miniatures.

Visit and log into www.StoryWeaver.com to access additional FREE tiles and tokens!


SCENE 2: THE LOG TRAP



SCENE 1: WALKING WOUNDED



SCENE 2: VIETCONG AMBUSH




SCENE 3: VILLAGE OF THE DAMNED




SCENE 4: THE GREAT BEAST






CAMP A1



CAMP A2




CAMP B1




CAMP B2



CAMP B3




CAMP C1



CAMP C2



CAMP C3




CAMP D1



CAMP D2




CAMP D3




JUNGLE A1



JUNGLE A2




JUNGLE A3




JUNGLE A4
























TEMPLE A1



TEMPLE A2



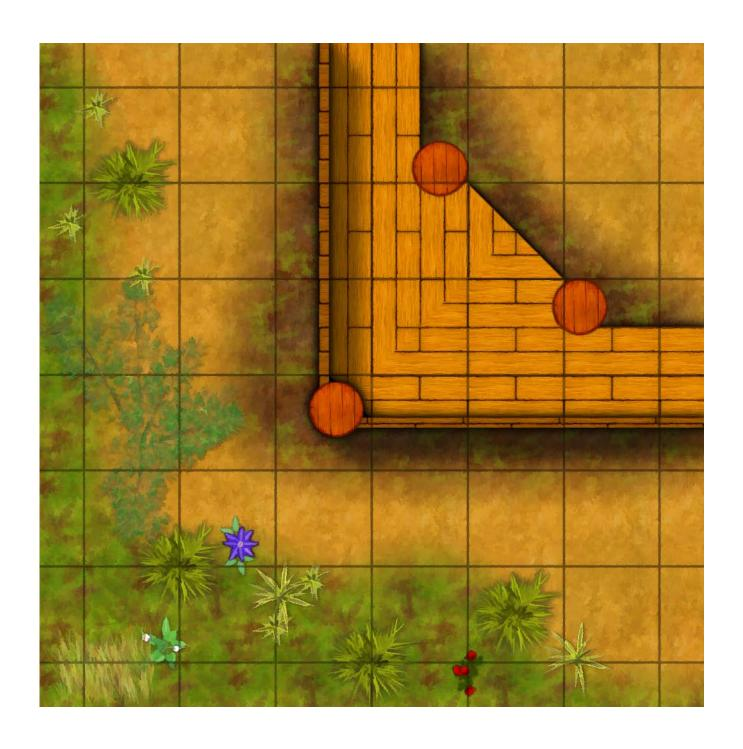
TEMPLE A3




TEMPLE B1



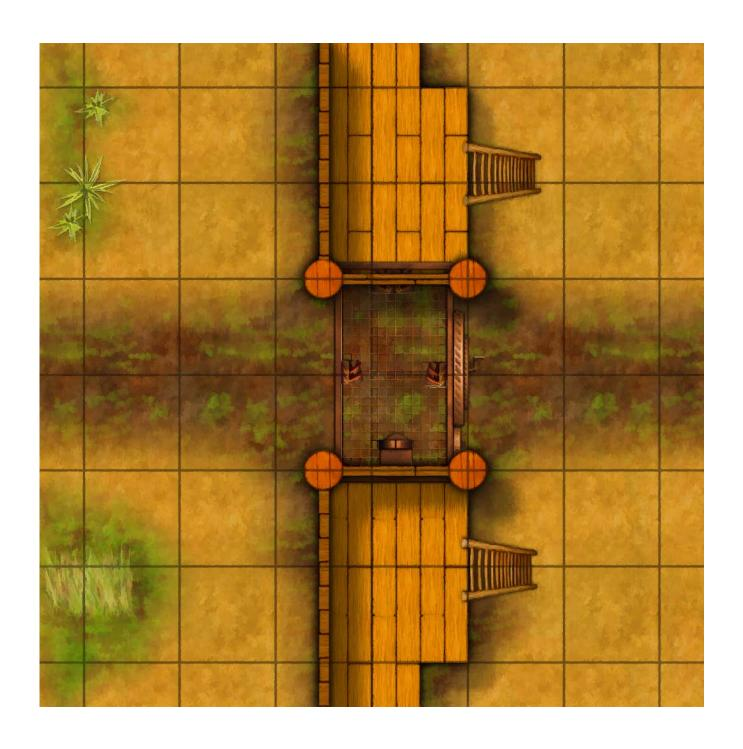
TEMPLE B2




VILLAGE A1





VILLAGE A2





VILLAGE A3

















VILLAGE C1

TOKENS





