



TEGACIES
SEEDS OF REBELLION

V 1.0



PATHFINDER ROLEPLAYING GAME COMPATIBLE

TYIIITTI SAGGAKAR

LEGAL NOTICES

First Ones Entertainment, FOE, Legacies campaign, Tyrants of Saggakar & logos are a trademark owned by First Ones Entertainment. All rights reserved. All other content is copyright 2015 First Ones Entertainment Inc. The mention of or reference to any company or product in these pages is not a challenge to the trademark or copyright concerned. This book is compatible with 3rd Edition and Revised 3rd Edition rules. This Tyrants of Saggakar is produced under version 1.0a and/or draft versions of the Open Game License and the System. Reference Document by permission of Wizards of the Coast. Subsequent versions of this product will incorporate later versions of the license and document.

Designation of Product Identity: The following items are hereby designated as Product Identity in accordance with Section 1(e) of the Open Game License, version 1.0a: Any and all Tyrant of Saggakar, First Ones Entertainment, and FOE logoes and identifying marks and trade dress, such as all First Ones Entertainment product and product line names including but not limited to Tyrants of Saggakar Campaign Setting, the Legacies organized play campaign; any specific characters and places; capitalized names and original names of places, artifacts, characters, races, countries, geographic locations, gods, historic events, and organizations; any and all stories, storylines, histories, plots, thematic elements, and dialogue; and all artwork, symbols, designs, depictions, illustrations, maps, and cartography, likenesses, poses, logos, or graphic designs, except such elements that already appear in final or draft versions of the d20 System Reference Document or as Open Game Content below and are already open by virtue of appearing there. The above Product Identity is not Open Game Content.

OPEN GAMING LICENSE VERSION 1.0A

The following text is the property of Wizards of the Coast, Inc. and is Copyright 2000 Wizards of the Coast, Inc ("Wizards"). All Rights Reserved.

- 1. Definitions: (a)"Contributors" means the copyright and/or trademark owners who have contributed Open Game Content; (b)"Derivative Material" means copyrighted material including derivative works and translations (including into other computer languages), potation, modification, correction, addition, extension, upgrade, improvement, compilation, abridgment or other form in which an existing work may be recast, transformed or adapted; (c) "Distribute" means to reproduce, license, rent, lease, sell, broadcast, publicly display, transmit or otherwise distribute; (d)"Open Game Content" means the game mechanic and includes the methods, procedures, processes and routines to the extent such content does not embody the Product Identity and is an enhancement over the prior art and any additional content clearly identified as Open Game Content by the Contributor, and means any work covered by this License, including translations and derivative works under copyright law, but specifically excludes Product Identity. (e) "Product Identity" means product and product line names, logos and identifying marks including trade dress; artifacts; creatures characters; stories, storylines, plots, thematic elements, dialogue, incidents, language, artwork, symbols, designs, depictions, likenesses, formats, poses, concepts, themes and graphic, photographic and other visual or audio representations; names and descriptions of characters, spells, enchantments, personalities, teams, personas, likenesses and special abilities; places, locations, environments, creatures, equipment, magical or supernatural abilities or effects, logos, symbols, or graphic designs; and any other trademark or registered trademark clearly identified as Product identity by the owner of the Product Identity, and which specifically excludes the Open Game Content; (f) "Trademark" means the logos, names, mark, sign, motto, designs that are used by a Contributor to identify itself or its products or the associated products contributed to the Open Game License by the Contributor (g) "Use", "Used" or "Using" means to use, Distribute, copy, edit, format, modify, translate and otherwise create Derivative Material of Open Game Content. (h) "You" or "Your" means the licensee in terms of this agreement.
- 2. The License: This License applies to any Open Game Content that contains a notice indicating that the Open Game Content may only be Used under and in terms of this License. You must affix such a notice to any Open Game Content that you Use. No terms may be added to or subtracted from this License except as described by the License itself. No other terms or conditions may be applied to any Open Game Content distributed using this License.

- 3.Offer and Acceptance: By Using the Open Game Content You indicate Your acceptance of the terms of this License.
- 4. Grant and Consideration: In consideration for agreeing to use this License, the Contributors grant You a perpetual, worldwide, royalty-free, non-exclusive license with the exact terms of this License to Use, the Open Game Content.
- 5.Representation of Authority to Contribute: If You are contributing original material as Open Game Content, You represent that Your Contributions are Your original creation and/or You have sufficient rights to grant the rights conveyed by this License.
- 6.Notice of License Copyright: You must update the COPYRIGHT NOTICE portion of this License to include the exact text of the COPYRIGHT NOTICE of any Open Game Content You are copying, modifying or distributing, and You must add the title, the copyright date, and the copyright holder's name to the COPYRIGHT NOTICE of any original Open Game Content you Distribute.
- 7. Use of Product Identity: You agree not to Use any Product Identity, including as an indication as to compatibility, except as expressly licensed in another, independent Agreement with the owner of each element of that Product Identity. You agree not to indicate compatibility or co-adaptability with any Trademark or Registered Trademark in conjunction with a work containing Open Game Content except as expressly licensed in another, independent Agreement with the owner of such Trademark or Registered Trademark. The use of any Product Identity in Open Game Content does not constitute a challenge to the ownership of that Product Identity. The owner of any Product Identity used in Open Game Content shall retain all rights, title and interest in and to that Product Identity.
- Identification: If you distribute Open Game Content You must clearly indicate which portions of the work that you are distributing are Open Game Content.
- 9. Updating the License: Wizards or its designated Agents may publish updated versions of this License. You may use any authorized version of this License to copy, modify and distribute any Open Game Content originally distributed under any version of this License.
- 10. Copy of this License: You MUST include a copy of this License with every copy of the Open Game Content You Distribute.
- 11. Use of Contributor Credits: You may not market or advertise the Open Game Content using the name of any Contributor unless You have written permission from the Contributor to do so.
- 12. Inability to Comply: If it is impossible for You to comply with any of the terms of this License with respect to some or all of the Open Game Content due to statute, judicial order, or governmental regulation then You may not Use any Open Game Material so affected.
- 13. Termination: This License will terminate automatically if You fail to comply with all terms herein and fail to cure such breach within 30 days of becoming aware of the breach. All sublicenses shall survive the termination of this License.
- 14. Reformation: If any provision of this License is held to be unenforceable, such provision shall be reformed only to the extent necessary to make it enforceable.

15. COPYRIGHT NOTICE

Open Game License v 1.0a © 2000, Wizards of the Coast, Inc.

System Reference Document © 2000, Wizards of the Coast, Inc.; Authors Jonathan Tweet, Monte Cook, Skip Williams, based on material by E. Gary Gygax and Dave Arneson.

Pathfinder Roleplaying Game Reference Document © 2013, Paizo Publishing, LLC; Author: Paizo Publishing, LLC.

NeoExodus: A House Divided Campaign Setting © 2011, Louis Porter Jr. Design, Inc.; Author: Jean-Philipe Chapleau

NeoExodus Legacies Campaign Guide © 2012, Louis Porter Jr. Design, Inc.; Author: Jean-Philipe Chapleau, Louis Porter, Jr., D'Anne Nelson and Linda Weygant-Robison

Tyrants of Saggakar Campaign Setting © 2015, First Ones Entertainment; Author: JP Chapleau

Tyrants of Saggakar: Service is Eternal © 2015, First Ones Entertainment; Author: JP Chapleau

Tyrants of Saggakar:: Legacies Campaign Guide © 2015, First Ones Entertainment; Author: JP Chapleau

TYIIITTISAGGAKAR

LEGACIES CAMPAIGN GUIDE

Development: JP Chapleau

Cover Art: James Hall, Kaitlynn Peavler

Art: Irene Campos, James Hall, Kaitlynn Peavler

Reviewers: Joshua Brumback, James Poppe, Isabelle Robert

Graphic Design, Layout and Logo JP Chapleau

Version: 1.0 (Seeds of Rebellion)

INTRODUCTION

This document introduces the rules on how you may play in the worldwide Legacies organized play campaign. It contains what you need to create characters and information on

how to be a game master (GM) of Legacies events. It also details the unique aspects of the campaign.

1: CAMPAIGN BASICS

WHAT IS LEGACIES?

The Legacies campaign is a worldwide campaign that takes place across a number of worlds and planes. In the campaign, through their choices, the characters influence events as they adventure.

Over the course of a character's adventuring career, he will make many such choices, some clear and obvious and others, not so much. However, with each adventure, he leaves the world transformed. In short, he leaves a legacy.

The Legacies campaign is made up of minicampaign arcs focusing on one part of the world or one villain. Designed for organized play, Legacies aims to put your characters in the thick of the action, giving you the power to shape the world and influence events. What your character does matters and influences the world and the campaign. A number of special interactive adventures give your character opportunities to interact and influence both NPCs and events alike.

NPCs in Legacies are not static. Through narratives, campaign updates and the adventures themselves, NPCs and the plot change beyond the current adventure. How your character reacts to them is up to you.

CHOICE

The Legacies campaign distinguishes itself from other campaigns because it places a great emphasis on player choices. This dedication starts with the writing of the adventures. Every adventure WILL feature a choice, whether clear "Who do you give the item to?" or not so clear.

THEME

Each year, a theme is chosen by the players and provides additional flavor to the campaign and is based on a Legacy left upon the world.

The theme helps set the tone and provide

Years	Theme	Setting(s)
2010-12	Before official launch	NeoExodus
2012-13	Legacy of Hate	NeoExodus
2013-14	Legacy of Lies	NeoExodus
2014-15	Legacy of Pain	NeoExodus, Saggakar
2015-16	Seeds of Rebellion	Saggakar

additional flavor the campaign.

THE PATHFINDER RPG

Legacies uses Paizo's *Pathfinder Role Playing Game* rule set as the basis of its system. People familiar with those rules will find the core mechanics unchanged. The *Pathfinder RPG Game Core Rulebook* is available at local game store or through Paizo.com as a PDF or hardcover book.

Unless specified otherwise, the Legacies campaign uses all the official erratas provided by Paizo for the products used.

CORE ASSUMPTIONS

The Legacies campaign assumes that every player owns a copy of the Tyrants of Saggakar Setting and the *Pathfinder RPG Game Core Rulebook* by Paizo Publishing. A Game Master (GM) is also expected to own a copy of the *Pathfinder RPG Bestiary* (also by Paizo).

Many useful resources were gathered in a <u>Campaign Toolkit</u> available for free from RPGNow.com!

Material from other publishers may occasionally be included into the campaign. Players using any options from such sources must have a valid copy of the material and be ready to present it to the GM upon request. A list of rules elements allowed in the campaign appears in the Additional Resources of the toolkit.

A valid copy includes a physical book or an electronic version.

Adventures produced by other publishers may sometimes be adapted to the Legacies campaign, making them legal for play. To play them in the campaign, the GM must own a legal copy of those adventures as well as the adaptation document. Adaptation documents will be available for free as part of the campaign toolkit.

Unless specifically allowed here or in the Additional Resources document, rule items from any other source are not legal for play and cannot be used in the campaign.

MULTIPLE CAMPAIGN WORLDS

The Legacies campaign aims at offering playing experience in many different settings. As such, the campaign has a few "main worlds" where adventures take place. This world– at present – includes FOE's Tyrants of Saggakar and a few adapted adventures from other publishers.

Although adventures may take place in other locations, through adaptations, these worlds are those where events are deemed to be most important to get the "full story".

Events on one world may or not affect the other. There might be crossovers or "guest starring" of an NPC or artefact from one setting into the next. Our main goal is to create a vibrant and exciting set up for adventure.

WORLD-HOPPING

Although jumping between one world to the next is not trivial, unless specifically mentioned or part of the adventure, a character is deemed to have a way to do so which is kept "off-screen".

Thus a character could play one adventure in Saggakar then one in an adapted setting, passage between each adventure is done away from the game table. This may stretch believability, especially for lower level characters, but doing so allows our writers to focus on what is happening, rather than on this logistical problem.

The boiler plate of an adventure – as well as its unique code – will indicate the world it is assumed to be in.

YY-LX-XX is set in NeoExodus *ToSX-XX* is set in Saggakar

COMMON TERMS

Average Party Level (APL): Before playing any Legacies scenario, you must calculate the APL. Rules on how to calculate a table's APL appear in Chapter 6: Game Master.

Convention: A convention is a large gathering of individuals, such as GenCon, Origins, and PaizoCon. It also includes smaller, regional conventions. All of these events may host Legacies scenarios.

Coordinator: A coordinator is a person at a local event who is responsible for organizing the event or part of the event. Coordinators are sometimes called "marshals" or "head judge."

Event: An event includes any gathering of people playing a Legacies adventure. This could be as large as a convention or as small as a group of friends playing at home. Events describe conventions, home games, online games and public games.

Favor Points: Favor points are a way to track favors gained by the PC as he adventures. More details can be found in Additional Resources document of the toolkit.

Favor Score: Your favor score is your current total of earned favor/disfavor with a given faction. The campaign tracks favor differently on each world. Each faction tracked appears on the LR.

First Ones (FO): For the Legacies campaign, the First Ones are the campaign administrators responsible for the production of the material,



THINTS! SAGGARAR

offer rulings when needed and provide guidance to the campaign.

Game Master (GM): The Game Master is the person who runs a scenario. The GM is responsible for running the game and bringing the scenario to life. More information on being a GM can be found in Chapter 6: Game Master.

Home Game: A home game is an event held in a private setting. The time limits and metagame restrictions are often different from those in public settings.

Legacy Record (LR): After every Legacies adventure, a players receive a sheet called a Legacy Record, or LR. This sheet tracks changes in gold, experience, and any unique story awards. Chapter 11: The Legacy Record explains the LRs.

Module: Another name for an adventure scenario.

Legacies: The official name of the campaign. **Legacies Campaign Guide (LCG):** The document you are currently reading.

Master: A master is an NPC who marked a PC and for whom the PC is forced to work. Masters are part of a family or great organization. More information on patrons can be found in Chapter 4: Masters.

Non-Player Character (NPC): An NPC is a character that is played by the GM. Over the course of an adventure, the players encounter a number of NPCs.

Player Character (PC): A PC is a character that belongs to, and is played by, a player who is not the GM.

Scenario: A scenario is an adventure published for Legacies or an adventure from another source that has been adapted to the Legacies campaign. Most scenarios are designed to play in about 4 hours, but some may run longer.

Table Size: Table size describes the number of players at a table. When table sizes are given, the GM is not counted in that number. Thus a table size of four means there are four players and one GM. Legal tables of the Legacies campaign are 3-7, but we strongly recommend 4-6 for maximum enjoyment.

ORGANIZED BASICS

PLAY

Once you have created a character, you can participate in any Legacies game at any event at a friend's home, a local convention, a game store or anywhere in the world. Make sure to bring your character, a list of your LRs and any noncore source material your character uses.

One of the greatest aspects of organized play is that you do not always need to play with the same people. Every scenario, you can play with different players and a different GM.

ORGANIZED PLAY QUIRKS

An Organized Play campaign is different from your ordinary campaign, or home game. The players and/or the DM may change from table to table. Since adventures are written by different authors, the style and goals of adventures will be very different from one scenario to the next.

You are not allowed to keep any item you find at the end of the adventure, unless it is granted to you on an LR. The party splits the loot and each character leaves with a share of the money. You are then free to purchase items found (even if this would result in four copies of the +4 sword of doom).

The Legacies campaign includes a number of unique types of adventures:

- Interactives are adventures that combine multiple tables and that can present numerous unique elements from battle to investigation to court intrigue.
- Side treks are quick one-or-two encounter affairs that can be played between game slots, each telling a small story.
- Special adventures that can be whatever our twisted minds can imagine. The only guarantee is that such adventures will be epic, massive, and once-in-a-lifetime experience!
- Adapted adventures are adventures not published by FOE that have been adapted to the Legacies Campaign.



TYMITSISAGGARAR

 NeoExodus Legacies adventures published either by LPJ Design or FOE can still be played for credit in the Legacies campaign.

NARRATIVES

At irregular intervals, the campaign will publish narratives. These narratives fill gaps and are a way for the campaign leadership to either tease upcoming content or let you know what the fallout of premieres are.

These short pieces of fiction (about one page each) are available as a package on RPGNow.

2: CAMPAIGN WORLD

SAGGAKAR

The world of Saggakar is surrounded by the Mists. The Mists steal the minds of all those who travel through them, taking away their memories, their allegiances, their friendships. Few dare enter the Mists, fewer still emerge after traveling.

HISTORY OF SAGGAKAR

The history of Saggakar is written in blood. The hajit (greater halflings) were the first race to rise to prominence and forge an empire out of the wilderness. Later, the First Ones emerged from the Mists, leading armies of monsters. They subjugated the halflings and their empire, but turned on each other.

One day, out of the Mists came a First One of great power who conquered the whole world. Saggakar's impact on the world was such that it now bears his name: Saggakar the First.

His empire, last to this day, in spite of numerous rebellions, civil wars, new conquests, and assassinations.

Today, the empire is on the verge of collapse, and many pray for a new emperor to emerge from the Mists and re-forge the empire.

THE ARCHDESPOTATE OF FAREMH

Although there are many nations in Saggakar, the campaign focuses on one: The

ArchDespotate of Faremh. A mostly agrarian nation located by the Mists blessed with an overabundance of slaves coming out of the Mists.

Located between the Spiderfen forest to the north, the Markhem peaks in the south and the Assar Wastelands to the east, the ArchDespotate is best known for its slave caravans.

Three great families vie for power and the highest office in the land. Officially part of the empire, the ArchDespotate operates as an independent entity.

RELIGIONS OF SAGGAKAR

There are three main pantheons in Saggakar: the halfling pantheon, the pantheon of man and the Dark Gods. A variety of minor cults also exist, often pieced together by recent travelers from beyond the Mists.

It is generally accepted that the Halfling Pantheon was the first to emerge from the Mists, followed by the Dark Gods later. The Pantheon of Man is based on five adventurers who reached godhood through means unknown.

OTHER WORLDS

Although the campaign is set in Saggakar, occasional adventures set on other campaign worlds may be adapted or produced for the campaign. Such adventures are likely to require adaptation by the GM to smooth out any rough edges.

Unless produced under the Tyrant of Saggakar symbol (including trade dress and numeric assignation), such adventures never contribute to the campaign story line (they are not needed for a player to get the full story).

Various races, templates, and classes may be present in such products. Adaptation documents will be added to the Campaign toolkit.



TYIIITSISAGGAKAR

3: CHARACTER CREATION

STEP 1: ABILITIES

The Legacies campaign uses the purchase system to generate a character's abilities, as found in the *Pathfinder RPG Core Rulebook*. Characters are built using the High Fantasy method, giving each character 20 points to assign. No score may be lower than 7, and no starting score may be greater than 18 (before racial ability modifiers are applied). Racial ability modifiers are added after the points have been assigned. A character cannot begin the game with an ability score less than 5, after all modifications have been applied. Thus, a character may start with scores as low as 5 or as high as 22.

Score	Cost
7	-4
8	-2
9	-1
10	0
11	1
12	2
13	3
14	5
15	7
16	10
17	13
18	17

STEP 2: RACE

The next step is to select a race and a class for your character. The following races are considered core and always available to players in Legacies: anuka, cambion, draconian, hajit, hareen, human, kaliban, ptahn, or skythian. Other races may be occasionally added through unique certificates.

The core races found in the *Pathfinder Core Rulebook* are not available for play (except human).

SPECIAL RULES

Skythians: When skythians adventure in NeoExodus, they must hide their racial heritage. To avoid any penalty, they must succeed at a DC 10+APL Disguire check or have to pay half the gold they earn for the adventure in bribes and fines to escape with their lives.

STEP 3: MASTERS AND AFFINITY

Everyone in Saggakar works for someone else whether by choice or by force. A lucrative slave market thrives across the world.

Few people get to enjoy true freedom. Service is the expected norm and those without a master are constantly forced to pay fees, bribes, and other taxes to avoid being claimed. Any new character must decide whether to be *marked* or free.

Using the spell *minion mark*, masters prevent others from stealing their slaves. While a few First Ones command other slaves, they usually do so only for short periods of time.

Every character MUST have an affinity and a master (refer to the Master chapter, later).

AFFINITY TRAIT

Affinity traits represent a character's origin and ties to a particular region. All PCs have one such affinity.

Initially, only Regional Affinity: Faremh is available, but more option will open up, whether through play or as the campaign expands.

New characters coming from across the Mists have "From beyond the Mists". After gaining two levels in Saggakar, a character must select one of the regional affinities available to them.

FROM BEYOND THE MISTS

You come from beyond the Mists and have yet to adapt to Saggakar.

Benefit: You can make any Diplomacy checks to "claim ignorance" accused of a crime with a bonus equal to your Wisdom score (minimum +1). After two levels, you must change your regional affinity.

Additional Languages: None



TYIIIT SIGGIKER

REGIONAL AFFINITY: FAREMH

You have spent a long time in the ArchDespotate of Faremh.

Benefit: You may make any Knowledge check untrained, as long as it that relates to your affinity, up to DC15.

Additional Languages: Exodite, Kaliban

Normal: You may only make untrained Knowledge checks up to DC10.

STARTING LANGUAGES

A home region determines your character's starting languages and adds a few additional bonus languages from languages that are common to the area. The bonus languages in the table are in addition to those the character can normally access.

STEP 4: CLASSES

The following classes are allowed for play.

Alchemist (APG), Barbarian, Bard, Cavalier (APG), Cleric, Druid, Fighter, Inquisitor (APG), Magus (UM), Monk, Oracle (APG), Paladin, Ranger, Rogue, Sorcerer, Summoner (APG), Witch (APG), and Wizard.

Additional classes and options are found in the Additional Resources document.

SPECIAL RULES

The Legacies Campaign allows a degree of choice in character creation. Some classes are modified as follows.

Alchemist: May replace their Brew Potion class ability with the Extra Bombs feat.

Cavalier: May replace their Expert Trainer class ability with Skill Focus (Handle Animal).

Gunslinger: Gunslingers must use the crafting rules to create ammunition.

Oracles: All oracles in Saggakar worship a deity and must use divine focuses.

Wizard: A wizard may replace the Scribe Scroll feat with the Spell Focus feat.

STEP 5: SKILLS

Skills represent training your character has received. Saggakar uses the method outlined in the *Pathfinder RPG Core Rulebook*. Assign your skill points as you wish.

THE PROFESSION SKILL

The Profession skill is often a neglected skill in the game. The goal is to encourage PCs to choose and use Profession skills during the game. Professions add flavor and uniqueness to a character. It is generally much more interesting to travel with a soldier, a tailor, and a master brewer rather than a "fighter," a "rogue," and a "cleric."

Because of the wide array of choices linked to the Profession skill, almost any skill check can be replaced by a Profession check. This should not be a way for PCs to circumvent or maximize their character. If the imitated skill is hampered by armor check penalty, the penalty should also be applied to the Profession skill. A Locksmith trying to open a lock would suffer an armor check penalty for the roll. The GM is always the ultimate judge when determining what is and is not appropriate.

Here are a few of examples.

A PC with Profession (merchant) could roll a Knowledge (nobility) check to recognize the heraldic emblem of a merchant house as though he had ranks in the skill, but would not be allowed to know the intricacies of the local court without Knowledge (nobility).

A PC with Profession (locksmith) could pick a lock (normally done with the Disable Device skill) but could not disarm a trap.

A PC with Profession (scribe) could roll a Linguistics check to decipher the writings on a parchment but would not understand additional languages.

A PC with Profession (soldier) could roll a Knowledge (nobility) to recognize units of a given country or province, but would not necessarily know their history or their current leader.

STEP 6: FEATS

Any feat available in the Additional Resources document is available for play, assuming your character fulfills all the prerequisites.



TYIIITSISAGGAKAR

SPECIAL RULES

Black powder is only available to PCs with the Gunsmithing feat. Firearms are not widely available anywhere.

STEP 7: TRAITS

The Legacies Campaign does not use traits.

STEP 8: ALIGNMENT

The Legacies Campaign does not allow evilaligned characters. You may select any other alignment. Your class may have some alignment-based requirements.

STEP 9: HIT POINTS

In the Legacies Campaign, hit points are determined by the following table with all the appropriate bonuses.

The HP at 1st Level column only gives the hit points of a 1st level character, not the first level taken in a given class. Thus, a Barbarian 1/Wizard 1 would have 12+4 hit points, not 12+6.

		1 '
Hit	HP	HP Gained
Dice	at 1st level*	by Level*
D12	12	7
D10	10	6
D8	8	5
D6	6	4

* Add your Constitution Bonus to this number and any bonuses due to favored class, the Toughness feat, class abilities, etc.

STEP 10: LEVEL UP!

To represent the many dangers of Saggakar, all characters begin at third level instead of level one. Leveling follows all the rules in the *Pathfinder Core Rulebook*.

It is assumed that your character has completed adventures and gathered a small amount of renown, before his first adventure.

Once you have brought your character to third level, he starts with "zero" experience. As experience is handled slightly differently in the Legacies Campaign than it is in the Pathfinder RPG, full details about experience points in the campaign us found in Chapter 9: After the scenario.

STEP 11: EQUIPMENT

Every starting character begins with 3,400 gold pieces to spend on equipment. This money is assumed to come from your master, but may come from other sources if you wish.

No more than half (1,700gp) may be spent on a single item.

You may purchase magic items from the "Always Available List" found in Chapter 10 Purchasing Equipment during character creation. Any money left after purchases is yours to keep.

FINAL TOUCHES

Take a step back and try to make sense of it all. Take some time to think of this character. How did he become the way he is now? Why is he of that alignment? Why does he have this flaw? Does he have a unique quirk such as an accent? To whom is he loyal?

This step allows you to make your character unique. "Fighter Joe" and "fighter Fred" should be different by more than their preference for the long sword vs. the battle axe.

4: MASTERS

Everyone on Saggakar works for someone, whether they want to or not. Masters may have received control of you through purchase, inheritance or by claiming you as you exited the Mists. They might compel you to obey through flattery, blackmail, promises or offers of friendship. The specifics are not important: whatever the reason, you are now compelled to work for your master.

MASTER BASICS

In most cases, your master will send you to a location where adventure is to be found. He may also provide you with tidbits of information about what he is doing and what his current goals are. Whether and how you accomplish or serve the goals of your master is up to you.

When you go out on adventure, your master may ask you to perform certain tasks during the adventure. Those can vary from straightforward



TYIIITSISAGGAKAR

"bring me this item" to something that is extremely vague "keep an eye out for any enemies in the area." A master's influence is greatest in their home region and diminishes outside their region. For example, House Faremhi is very powerful and well-informed in the north and west of the ArchDespotate, but less so in the south.

It is assumed that you pass on any information learned during an adventure to your master. Information to which you are bound by secrecy (through a *mark of justice* or a *quest*) is NOT passed and kept secret from your master, unless you willingly divulge this information.

Advancing, or not, your master's agenda is tabulated by the campaign staff and certain Houses may get advantages over other because their agents are successful in furthering their goals.

Unless a master appears directly in an adventure, rewards for the adventure are not linked to your master. Specials and interactive may grant favors to those who distinguish themselves during such adventures.

MASTER SECRECY

Anyone casting a *read magic* spell can read your master on your forehead, as minion mark leaves a magical ward that reads "I belong to [Master's name]".

Your master may ask that you perform criminal or illegal activities. While it is very likely that you will learn whom your associates work for, keep the secret. You never know when they will reveal YOUR secrets to your enemies. A common conspiracy of silence exists between adventurers.

So while WHO your master is will not remain secret, WHAT your master asks of you, should.

CHOOSING A MASTER

In Faremh, each master belongs to one of the three great families. Although your own master may not appear in an adventure, you might be contacted by another member of that family. Unless you know differently, assume that a relative of your master has your master's ear.

Each master and their family have a unique flavor, history and goals. They seek to extend their influence through the works of their minions.

CHANGING MASTER

Once chosen, you cannot change your master. There will be in-game opportunities to change – whether you want it or not.

Should your patron die, retire, or change in any significant manner, a method by which you can change patron will be provided in the adventure.

MASTERS IN PLAY

In most Legacies adventures, your character will receive word from your master. Depending on the adventure, this could be at the start, or during the adventure, or both.

Masters usually ask for tasks to be done in their name or in secret. How you accomplish this task is entirely up to you, you may perform the task by yourself or get others to complete the task for you. Sometimes those tasks are very clear and direct, and at other times, they will be rather obscure. It is up to you to decide how best to follow your master's wishes.

Many times, a master's orders will be vague or unclear and it is up to you to guess what your master wants you to do. Masters and their commands should be used as tools to enhance the role-playing experience of the table, and give you an idea of things they would like to see happen. Only when a master appears directly in an adventure are their requests tied to the success of the mission.

Not all missions can be successful every time. Sometimes masters of different factions will give contradictory orders. Role-play the situation. Master requests can be contradictory to the mission you are doing. If that is the case, it is up to you to find a way to convince your fellow adventurers to do what you want, or to ignore your Master's wishes. Be creative. Play it out.

While it is very likely that you will sometimes clash or get into arguments with your fellow party members, be sure you remain

TYIIITS! SAGGARAR

within the limits of the "No Player vs. Player" of the Rules of Organized Play (see later for full details).

MASTER ENTRY

Leader: Gives a little information about the leader of the faction. This alignment should give you an idea of the faction's ethical and moral behavior. A portrait is given for the

Modus Operandi: Describes how the faction works as well as the types of tasks it asks its people to do. Depending on your character, it may be easier or harder to fulfill certain tasks. This section also tells whether the master operates openly or not.

Benefits: Every master grants some benefit to skill checks in certain situations, representing the training you received. Any bonuses to social skill checks require the NPC to know of your affiliation with the master. If you lie about who your master is, you could have a benefit or a penalty, depending on the NPC's knowledge of you, your true master, or your false master.

MASTER LIST

Here are the four "starter" masters that a character can select at creation.

LUCREZIA OF HOUSE FAREMHI


Leader: Lucrezia is minor member of House Faremhi seeking to increase her power. As such, she is willing to mingle with "inferiors" and often travels across the ArchDespotate.



Lucrezia is not subtle. She knows what she

wants and works aggressively to obtain it.

Benefits: House
Faremhi's greatest asset is
its abundant quantity of
slaves. By spending a
favor point, a House
Faremhi PCs may
commandeer a slave to
perform non-combat tasks.



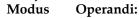
Once commandeered, the slave remains with the party for the remainder of the adventure or until sent away. This slave possesses one skill with a bonus equal to the current table APL. The slave cannot be placed in a situation where he can be hurt (a slave will not disable traps, but may look for them). It is expected the slave be returned in good health, but that is not mandatory.

Family Crest: Sable spider on a field of argent

Family Colors: Black and White **Family Motto:** *Domination and conquest*

RAMIS OF HOUSE OUGOZAR

Leader: Ramis was born to privilege and power, to the point where both are part of who he is. Ramis has his slaves travel to him, not the other way around.



Ramis knows his house needs to ensure its power and works tirelessly to ensure things do not change.

Benefits: House Ougozar controls the government for the ArchDespotate, including the legal and penal systems. By spending one favor point to lower penalties, the effects are doubled, thus lowering the

penalty for a crime by two levels. If a crime is minor or less, no penalty is inflicted, allowing servants of House Ougozar to, literally, get away with murder.

Family Crest: A sable crowned lion rampant on a quartered field of gules and argent

Family Colors: Red and White Family Motto: Power seeks its own

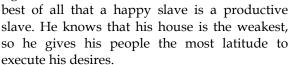




EFFRIKO OF HOUSE TIOTEN

Leader: Effriko is an aging First One whose body is constantly wracked by cough. He compensates by working tirelessly.

Modus Operandi: A powerful mage is his own right, Effriko understands



Benefits: House
Tioten is not powerful
enough to challenge the
other houses directly –
yet. Therefore, Effriko
involves himself in his
slaves' affair more directly
than the others. Because of



this, when a slave of House Tioten spends a favor point to obtain NPC spell casting, once per adventure, you may get the benefit of spending a second one for free. This can only benefit servants of House Tioten.

For example: a 3rd-level House Tioten PC requires a *heal* spell (660 gp), for a net cost 2 favor points. By spending one favor point, he could get the benefit of having spent two favor points. This could also be used to obtain two castings of the spell (and paying the remaining 60 gp).

Family Crest: An or oak tree bearing nine crowns on a field of vert

Family Colors: Green and yellow

Family Motto: Ambition Consumes the Lesser

UNMARKED

There is no leader of the unmarked. This group pays each other to keep information.

Benefits: You do not have to bow to anyone; you are your own man.

Drawback: to keep your freedom, you must constantly pay bribes and half any monetary rewards from any adventure you play in Saggakar. This is assessed AFTER all monetary gains are tabulated.

5: RULES OF ORGANIZED PLAY

PLAY ABOVE ALL!

If any one of the rules below prevents a game from happening, the coordinator may invoke this rule to ensure a table goes off.

However, a table's APL and an adventure's level limits are not subject to this exception. Thus, a 7th-level character may not participate in an APL2-4 adventure. In addition, the APL is calculated at the table.

REPLAYING SCENARIOS

Adventures are much more interesting when played for the first time and therefore we encourage players to play adventures only once. However, to promote additional play, you are allowed to replay an adventure. This must be done with a different character.

A player who replays an adventure receives the favors for playing, but may only select the "extra gold" bundle if available.

NO PLAYER VS. PLAYER

Except in cases where both players agree, Player Versus Player (or "PVP") is not allowed in the campaign. In those circumstances where both players agree, the situation should be resolved in a non-lethal manner.

Should one character be killed through PVP, the offending character is immediately removed from the campaign. The player cannot take part in the rest of the adventure. A character that is removed from the campaign may not be played again.

There are two caveats. First, if a character is not in control of his own character (like under the influence of a *dominate person*), the character must obey the commands given. His fellow PCs may strike back at him, but are encouraged to use non-lethal methods to defeat their fellow PC. Second, a player who seeks to hurt an opponent must obtain the approval of the other player before proceeding with the action.



For example, a wizard PC wants to cast a *fireball* with another PC within the area of effect.

If the wizard PC is dominated into doing it, he has to do it.

If the PC in the area agrees to take the damage, then the action is allowed, and the spell functions normally.

If the PC in the area refuses to take the damage, the wizard PC must find another option. This consent is given by the player, not the character – so an unconscious or otherwise incapacitated PC must still give his consent.

PLAY NICE

Everyone playing Legacies wants to shine and have their moment of glory. It is part of the fun of seeing your character evolve as he plays through the campaign. When sitting at a Legacies table, seek to create the best roleplaying environment for everyone at the table. This includes yourself, but also the players next to you.

A GM is fully entitled to ask a player who does not follow these guidelines to leave the table.

EVERYONE WANTS TO SHINE

Everyone who sits at a game table wants to be able to shine. Avoid trying to do everything yourself or shutting down other characters. Allow other players to be able to have their moment in the spotlight.

DO NOT BE A JERK

"Playing your character" is no excuse to be a jerk, obnoxious, or completely insensitive to others. "My character is like that" is no excuse to ruin anyone else's enjoyment of the game. While not every character is nice, personable, and friendly, strive to create a positive addition to the party.

Having a table watch your character do everything in the adventure is fun only for you. Allow others to shine too.

Another part of this is the PC who refuses every adventure opportunity and requires the party or the GM to cajole him into participating. Certain hooks may fit your character less than others may. This is not an invitation to fight the GM over the hook. If someone is trying to hire you to do something that goes against your character, instead of arguing with the GM about how unrealistic it is, you can work against your employer. In fact, some adventures will assume that you may swap sides later in the adventure.

This is your game, but it is also the game of everyone around the table.

DO NOT BULLY OTHERS

Strive to keep a cordial atmosphere at the table. Do not force others to do what you want them to do. Part of the fun – and the chaos – of playing a table-top role-playing game is that you do not have complete control over others.

Just because your PC is more powerful, has a special ability, or possesses secret knowledge about another PC, you should not use that to coerce others to do what you want. Just because you CAN does not mean you MUST force others to do so.

There is a clear difference between banter and pretend, but be aware that your fun stops where others' start. Everyone plays the game because they want to, not to make you look good or admire your character-building prowess.

RECOGNIZE OTHER CHARACTERS

Saggakar has a number of themes where NPCs and PCs may have stereotypes or dislikes of other races/ sub-races/ religions/ regions. That should not be a reason to ignore other characters. If your character has a particular prejudice against another PC, make sure the player knows that your prejudice is against the character, not the player, before the start of the game. Do not ignore other players simply because your character "dislikes all humans."

DO NOT READ THE SCENARIO

Legacies adventures are based on a strong plotline and adventures feature plot twists and revelations about the world or the NPCs.

If you are to play an adventure, do not read the scenario ahead of time. This ruins other players' enjoyment of the game. If you have knowledge of a given adventure, be sure not to spoil the fun for others.

TYIIITTI SAGGAKAR

ONE CHARACTER AT A TIME

You may only play one character at a time in a given scenario. Playing more than one character at a time is cheating.

This also applies to players who order others what to do. Each player must be able to declare what his character does without pressure from others.

This does not apply to an NPC the GM may ask you to run during a combat or scene, or an iconic pressed into service for the adventure.

A special caveat is made for characters with the leadership feat. These characters may play their cohorts as a secondary character.

SUPPORT THE GM

It is possible that sometimes a GM will make a ruling you dislike or disagree with. Do not undermine the GM simply because you do not like his decision. If you have an issue, talk to the GM after the game. Like you, the GM is there to have fun.

DO NOT CHEAT

I mean, come on. Be honest.

If you make a mistake, correct it and move on.

NO SELLING/ TRADING BETWEEN PLAYERS

You may not trade or give items, gold, or influence between characters. You may give money in the course of a scenario to obtain services, such as NPC spell casting.

You may lend other characters use of your items during an adventure. You may also lend another character some gold to use during the adventure. You cannot give another character any extra gold or items they have not earned or bought themselves beyond the adventure itself. This extends to stealing from other PCs.

At the end of the adventure, any gold and unused items must be returned, for a net zerosum. Used consumables are expended as normal.

SPELL DURATIONS

Unless specified on an LR (Legacy Record), any spell cast during an adventure expires, or is

dispelled at the end of an adventure (or during the time in-between adventure).

In short, you cannot obtain spell casting from one adventure to the next.

Similarly, all lasting conditions must be dealt with at the table. The only time you may keep a negative condition from one adventure to the next is when you receive a special cert or if you have insufficient funds or favor to remove the condition. In that case, you are expected to pay for the removal of the condition at the earliest opportunity.

MODIFYING CHARACTERS

A player is free to modify his character as much as he wants until the character reaches $4^{\rm th}$ level. At that time, the character is considered set and cannot be changed, except for the retraining rule below.

PRE-GENERATED CHARACTERS

Players taking part in an event may use a pre-generated character and change that character as much as they want, within established guidelines. After the event, additional changes may be made to the character, within established guidelines.

RETRAINING

New game material is always coming out, and Legacies may offer new options to your character that did not exist before.

You may retrain the following: skill ranks and feats. You may not change race, class, archetype, and magic items.

Whenever a PC gains a level, he may spend an amount of gold equal to his new level times 100 to swap out a feat or one level's worth of skill points. A 3rd level character would pay 300gp while a 10th level would pay 1,000gp to retrain. Retraining the ranks in one skill or feat cost the amount listed. A character can retrain as many options as he wants provided he pays the cost.

Any feat or skill that serves as requirement for any of the PCs' other abilities cannot be retrained. For example, a character with Cleave

TYIIITSISAGGARAR

could not retrain Power Attack because it is a requirement. The player could retrain both if he wanted to.

RETIRED SCENARIOS

Legacies scenarios will be retired on a regular basis. Those scenarios will be posted on <u>FoeLegacies.com</u> and added to this section, along with a retirement date.

Such adventures will be added to the list of list of available resources, along with their retirement dates.

PURCHASING CONSUMABLES

Consumables are purchased at the basic price for consumables in the *Pathfinder RPG Core book*. It is assumed they are created by a cleric, druid, or wizard. Spells only not available to these classes are available at the lowest caster level.

For example, a scroll of *glibness* is available, as a bard 3 scroll. However, a scroll of *lesser restoration* would be available only as a cleric 2 spell.

Characters with feats that allow them to create consumable items must craft them at the level appropriate for their class.

TABLE SIZE

Outside of an interactive or special adventure, Legacies adventures are designed for 4-6 players, with five players being considered optimal to allow a good mixture of role-play, combat, and interaction.

A table can be as low as 3 and as high as 7, but not more or less. A table of 3 may enlist the help of one of the iconics to help them in their adventure. The iconics are available at FoeLegacies.com Though allowed; we strongly recommend you avoid tables of seven as much as possible.

LEVEL CAP

There is no level cap (or maximum level that can be attained) currently set for the Legacies Campaign.

SPELL BOOKS AND FAMILIARS

Spell books are described in the *Pathfinder RPG Core book*, and the witch's familiars in the *Pathfinder Advanced Player's Guide*.

For the purpose of simplicity, any class may trade spells with any other classes, as long as the spell they are trading appear on their spell list. Witches and wizards may trade spells as long as they appear in each other's spells lists. Thus, a witch could trade *mage armor* to a wizard, but not *cure light wounds* as the latter is not on the wizard's spell list.

In the Legacies Campaign, PCs who find scrolls may copy them or have their familiar consume them without having to pay for the scroll.

You may freely trade spells with players and NPCs you encounter in the game.

All other rules are unchanged.

ANIMALS COHORTS

AND

Each player is allowed to bring one non-combatant cohort or animal to a Legacies adventure with him. A combatant creature is defined as any creature that can take an active part in a combat situation.

A character may only bring one combatant creature with them.

For example, pack mules and riding horses are non-combatants. While they occupy space on a battle grid, they make no attacks and usually try to flee or get away from combat. Carrier slaves fill the same role. However, a guard dog, a cohort, animal companion or bonded mount counts as a combatant.

A player bringing a combatant animal that is not part of it class benefits (such as a rogue with a warhorse) adds one to his level when calculating the APL.

A player with the Leadership feat bringing a cohort along counts the cohort as an additional character who is included in the APL calculation.

TYIIITSISSISSIKIR

6: GAME MASTER

WHAT IS A GM?

The Game Master (GM) is an important part of any Legacies adventure. The GM runs the game. He breathes life into every NPC, monster, and location the PCs encounter. The GM's main goal is to provide a fun, challenging and inclusive game experience. He should allow the players to shine as the stars of the story.

As the person who knows the story, he is the person who can best determine whether the skill applies or not.

YOUR DUTIES AS GM

Running a Legacies adventure requires you to do a number of things.

- Be prepared to run the adventure; read it ahead of time, gather what you need to run (dice, miniatures, books, maps), and take notes if you need. Ensure that you know the major plot points. Make sure you know what the adventure is about because players may and will go off-script. The time to read the adventure is NOT when the players are seated in front of you.
- Keep a cordial atmosphere around the table that encourages and promotes role-playing.
 Do not stop your players from enjoying themselves and playing their characters just because you want to complete the adventure.
- If a player is disruptive, take the player aside and give him a warning. If that player continues, then you are within your right to ask that player to leave the table.
- Make decisions about the rules. Do not cheat the players out of a good idea or good spell selection because you dislike a rule or spell. Fairness and consistency is important, if things work one way for the PCs, it works the same for the monsters.
- Promote and encourage creative solutions.
 Just because the adventure does not present an option does not mean it is invalid or

cannot work. Players are creative and crafty. Both of those qualities should be rewarded. Be fair; just because they have a good idea, does not mean it should succeed automatically, or that you should make it easy on them.

- Provide a good challenge to the players. If the players are breezing through an adventure, you are within your right to increase the challenge. While adding or changing elements in an adventure, keep the original adventure in mind and keep changes so the players' experience is as close as possible to what is written.
- Provide an accurate and legible LR (Legacy Record) to each character at the end of the game session.
- You are there to have fun as well. Make sure everyone has a good experience.

ADVENTURE LEVEL

Most adventures have a number of tiers of play. This is referred to as APL (Average Party Level). To determine APL, add the following together.

Add each PC's levels together. Cohorts are counted as a PC for this purpose.

For each combat animal not granted by a class features (such as animal companion, familiar or bonded mount) or by a feat (mount from the PHB for rider with Mounted Combat), add 1.

Add the total together and divide by the number of PCs, rounding up if the result is equal to or greater than half (0.5) and down otherwise. This is the APL.

If you are running this for six PCs, add one to the total.

If you are running this for four PCs, subtract one from the total.

The result is the level at which the PCs must play the adventure. A party can always choose to "play up" one APL, but they may never chose to play down.

If you are running for more than 6 players, feel free to increase the number of enemies. Use



TYIIITSISAGGAKAR

your judgment when adding additional enemies.

ADJUSTING THE ADVENTURE

As a GM, you can adjust the adventure if the PCs are having too easy or too hard a time. Feel free to add to some description or combats but remember to be fair to the players, and keep fun as an end goal. No one enjoys simply being killed or destroyed because of a GM's call. It is expected that players should be able to speak about their experience between them and share a common summary of what they experienced.

Acceptable changes include changing an NPC's spell list, tactics or cutting boxed text short. Unacceptable changes include changing whole encounters or radically modifying the story presented.

Whenever you decide to change something, try to keep the adventure as close to the original script as possible. The author and campaign administration often have something in mind they want the player to experience or accomplish. You may or may not know about this end goal.

That said be responsive to PCs' actions, decisions and thoughts. Guide them forward. Keep in mind the PCs are the heroes and the protagonists of the campaign. Those who dare to act are the ones who get the rewards. Those who let others do the work for them get very little.

CREATIVE SOLUTIONS

The Legacies campaign adventures strive to be open-ended, open-minded and present the GM with the most likely course of action on the part of the PCs. However, players are a crafty bunch, and often come up with solutions that greatly help them in an encounter or even in the adventure.

Creativity must be encouraged and rewarded. In fact, if the players come up with a creative solution, make sure you contact the First Ones to let them know about it.

When faced with such a situation, go with what would be the most exciting for everyone involved, do not ignore a good idea, and roll with it. Legacies players are expected to be creative, make sure you encourage them.

That said, just because someone has a great idea does not mean it should succeed automatically.

Use your judgment when ruling such solutions. Casting *dominate person* on the king to have him order the death of the enemies may sound like a good idea, but there will be repercussions.

Consequences happen. Send any unique or unexpected results that happened during a Legacies adventure to the First Ones' at FirstOnes@FoeLegacies.com. You may just appear in a future adventure – or hear about your (mis)deeds.

GM EMPOWERMENT

One of the most important roles of the GM is to ensure that the players have a positive experience. This means that a GM is allowed to change and alter any adventure to make sure the players feel challenged.

There is no glory in wiping out a party.

DEALING WITH DEATH

Death happens.

If a character dies, he may be raised if another PC at the table can cast the spell, or if he has access to a casting of the spell OR if he spends the appropriate amount of Favor Points (see later). In such case, *raise dead* works normally.

If a PC's body cannot be recovered, refuses to be raised, or does not have the resources to obtain such service, the character is lost and removed from the campaign.

Raise dead and other spell casting services can only be obtained in a settlement where a spell caster of the appropriate level can be found (not in the middle of the forest, unless specified otherwise).

7: BEFORE THE SCENARIO

Before you play a scenario, make sure your game material is in order and that you are ready to start.

TURN OFF YOUR CELL PHONE/PAGER/ EMAIL. Focus on the game and strive for a great experience by everyone. Ask your players to turn off any such devices as well.

ORDERING SCENARIOS

All of the adventures are available through First Ones Entertainment on RPGNow.

8: DURING THE SCENARIO

WORD ON THE STREET

Saggakar is a world in motion. Rumors, lies, half-truths, and gossip run rampant wherever you go. Every adventure will include a "Word on the Street" section to give the PCs an idea of things that are happening both in and out of the current adventure.

Word on the Street is a good way to learn what is happening in one location. Some adventures may have more than one such section, particularly those dealing with multiple locations.

It is important to remember that not everything spoken on the street is true, some are details exaggerated, some are false, and some are mostly true. Distinguishing between them is up to you.

9: AFTER THE SCENARIO

EXPERIENCE

Every Legacies adventure grants participating characters a number of experience points. Those experience points are not given based solely on combat and challenge rating of the creatures within the adventure. In fact, some adventures may be completed without any combat at all.

Adventures grant between 1 and 9 experience points. A typical, 4-hour adventure will give 3 experience points. Some may give

more, while others may give less. Each adventure will detail how to give out experience points, and how many can be gained. If a player cannot complete the adventure, he earns a portion of the experience equal to how much of the adventure he completed.

Every time a character reaches a multiple of 9 experience points, he goes up one level.

For simplicity, all characters start at 3rd level with zero experience points, not 27.

On average, an adventure planned for four hours (a regular convention time slot) will give you 3 experience points. A side trek or intro (running about 1-2h long) may give you 1. A full module may give up to 9.

SPOILS OF WAR

Every Legacies adventure grants you a fixed maximum amount of gold. The "gold cap" represents payment from your employer, loot found and the occasional bribe paid to you. Exactly how you gain this money depends greatly from table to table. Some may get it through more loot while others may get a higher pay.

Depending on choices and actions in the game, some special equipment bundles may be available. Bundles may include magic items, special access, or even extra gold.

There is no guarantee or promise that an adventure gives out the maximum amount of gold allowed, or that when you play you receive the maximum amount of gold.

Some adventures may give special favors, bonuses, or rewards. Those rewards may be given in addition to, or in place of, gold. These bundles must be obtained during the game. They usually represent choices made.

Items obtained through a bundle may not be sold for money, without use of a favor or boon. Extra gold in a bundle is the only exception to this

DAY JOB

If your character has skill ranks in a Craft, Perform, Profession, or Sleight of Hand skill, he may make a single day job roll, using his skill bonus.

After making the skill check, multiply the result by your current level and that gives you how many gold pieces you character earned.

Gold obtained through a day job is added to the total gold gained during the adventure.

HANDING OUT LRS

Every player who plays an adventure is given a LR for playing. The GM should make sure everything is filled in correctly and that the options and choices on it represent what happened in the game. When playing a game in a time-constrained event, be sure to leave plenty of time for filling out the LR completely and accurately.

LR FOR THE GM

Every time a GM runs a Legacies adventure, he may apply one LR for the adventure to one of his character. He receives an amount of GP equal to the amount found under "GM gold".

Each time a GM assigns an LR, it must be applied to a unique, different character. A character may never have more than one copy of the LR for a given adventure.

10: PURCHASING EQUIPMENT

WHERE CAN I BUY GEAR?

Your character can buy equipment in any settlement or in-game opportunity. Between adventures, it is assumed that a character heads to a large settlement, making any item from the "always available items" available for purchase. During the game, the PCs are limited by their current locations.

ALWAYS AVAILABLE ITEMS

As a character advances in level, he may make allies that will make additional equipment available to him. To represent this better, the following chart gives the cost the character may spend on the total value of a single item.

Lev	Max Item Cost
el	(gp)
3	3,000
5	8,000
7	16,500
9	31,000
11	54,000
13	92,500
15	157,500

USING FAVORS

Favor may be used to obtain more items. Refer to the Favor section of Chapter 11: The Legacy Record.

UPGRADING ITEMS

Items can be upgraded provided they are not specific or unique magic items. See the rules in the *Pathfinder Core Rulebook*.

CRAFTING RULES

The crafting rules are not yet available. Crafting will be available in the Legacies Organized Play campaign.

11: LEGACY RECORDS

Over the course of an adventurer's career, he will amass a number of favors, boons, and enmities. These are tracked on the LR.

This section explains everything found on an LR: how to fill it in and how to use it.

LEFT COLUMN

In the left colums is the code and name of the adventure, followed by a line allowing you to enter your and your character's names, a summary of the adventure itself, the possible rewards (in experience and gold), and any special reward based on the adventure.

Enter your character and your own name. This allows you to track with which character you played the adventure.

The adventure summary includes an overview of the adventure focusing on its high points and any revelations. It is possible that it

THINTSISSISSIER



may not be a perfect match to your own adventure.

The numeric rewards gives you the amount of experience, basic gold (this is the guaranteed, minimum amount earned from looting, employer pay and selling enemies' gear), extra gold provides the amount of extra gold that can be earned in the adventure. This gold can only be earned if the PCs refuse any special items. This money is not always available and many adventures will not feature any. Finally GM gold is the fixed amount of money, a GM can earn by running this adventure. As the GM does not get access to extra gold or items, this is the amount he earns (plus any day job checks).

The GM should circle the APL at which the adventure was played and cross out or circle the extra gold.

RIGHT COLUMN

The right column has a section detailing favors earned during the adventure. For more information about favors, refer to the Favor section, below. The second section provides a convenient list of entries detailing the factions in the campaign. Every NPC or group found in the favor section will be assigned to a faction. Tally up your faction total here. Next is a section that details the story elements, which has elements of the adventure - things that happened but that do not necessarily earn the PCs favor. If something happened, whether good or bad, then mark it as "positive". Finally the Experience and Gold Totals are tally in the final, bottom section.

FAVOR

This section is where a character tracks his favors and is central to Legacies.



TYIIITSISAGGARAR

The first subsection gives the PCs a list of NPCs that could grant favor to the characters. If the PCs left a positive impression on the NPC (or NPCs), check "Positive." If they left a negative impression, check "Negative" It is possible for PCs at the same table to leave different impressions on the same NPC.

The "Used" check box should initially be left unchecked if the PCs gain a positive favor point. If they receive a negative favor point, it should be checked off immediately to represent the character not getting access to a favor. When a character uses a favor point during a game, that box should be checked off to represent the favor being used.

Each NPC has his name written and the faction he is associated with in this adventure in parenthesis. While most NPCs work for a single faction, some may change factions. Every time a character earns a positive favor point, his total with the faction that NPC is associated with changes.

Using a favor point does not change a character's total with the faction. For example, once the PC uses his favor with Imperial Rebels, his total remains the same, but he cannot call upon that particular favor anymore.

Some adventures may offer different ways a character may use their favor points. It is expected that over the course of his career, a character will see their favor score with a given faction rise and fall. The most important thing to know is whether a characters' favor total is positive, negative, or equal to zero.

A positive favor total means the faction as a whole has a favorable view of the PC, usually because the character furthered their goals. A negative favor total is exactly the opposite - the faction sees the character as an enemy. A value of zero means the faction is neutral.

ITEMS FOUND DURING THE ADVENTURE

This section includes a number of treasure bundles the PCs could get access to in the adventure. Depending on the party's choices, some bundles may not be available. Other times, the PCs may get to choose more than one; such exception will have special indications on the LR.

Again, these items may not be sold (and are considered to have a value of 0). They may be traded or gifted to NPCs during the game. For example, a +1 longsword may be given to a dragon to appease his greed, but you could not sell it to a merchant to buy another weapon.

BUYING/ SE SECTION

SELLING

There is no specific buying or selling section on the LR. For ease of tracking, use the back of the sheet.

Total up the cost of the sales and write the total in the section dedicated to it.

Any equipment sells for half their original cost. Total up the worth of all sold equipment, half the total and write the total in the section dedicated to it.

Equipment you received for free can never be sold for money.

SPENDING FAVORS

SPENDING FAVOR POINT

A player may spend Favor points from the LRs to gain advantages or access to better equipment. To do so:

- The character must have a positive influence score with the faction he wishes to spend the influence with.
- The character must have an unused, positive favor point to spend.
- Once spent, the favor used must be marked as "Used" on the LR, representing the fact that the PC can no longer call on that favor.

CONSUMABLES THROUGH FAVOR

When dealing with a faction with whom you have a positive favor total, a character can trade one favor for consumables.

- A character may only use favor this way once per adventure.
- A character may trade one favor point for consumables up to the value of one-tenth the max item gold. The character keeps any

Legacies Campaign Guide

Page 19

TYIINTS! SAGGAKAR

items unused during the adventure. These items cannot be sold for money.

 Items obtained that way are always fully charged (in the case of wands).

For example, a 3rd level character could ask an NPC for up to 300gp of consumable items. He could spend 1 favor point to receive two 2nd-level scrolls of *cure moderate wounds* or a single potion of the same spell. The GM should take into account the resources of the NPCs present.

Note that bullet and gunpowder are not available through this method (but they may be purchased at the normal price) and they must be crafted using the crafting rules.

FAVOR POINTS AND NPC SPELL CASTING

Favor points may also be exchanged for NPC spell casting.

- Obtaining NPC spell casting may be done more than once per adventure.
- Characters may cover the cost of NPC spell casting (including casting and any material components) by spending multiple favor points.
- Used this way, a character may receive up to twice the value he would get from trading favor points for consumables (20% of the max value per level).
- Other characters may provide favor points to get spell casting for a friend.
- At the end of an adventure, it is assumed the PCs have enough time between adventures to find a spell caster of appropriate level to obtain what they need.
- NPC spell casting may be obtained in addition to any other expenditure of favor points.

FAVOR POINTS AND ITEM CRAFTING

Favor Points may be used for crafting magic items.

12: FAQ

LEGACIES QUESTIONS

Q: Can I take a second trait?

A: No. (You cannot take a first trait either)

Q: Can I play a class from Ultimate Psionics?

A: Yes. Classes and option allowed through the additional resources document are legal for play.

Q: I play a kynean and none of the armor I found thus far is sized for me. What can I do?

A: If armor is offered to you at the end of an adventure, you may pay the base cost of the armor in extra gold to get it "sized" for you. (+100gp for a chain shirt, +1,500gp for a full plate).

Q: When can I do day jobs?

A: You can make a Day Job roll after any adventure, module, side trek, interactive. Basically any time you get a Legacy Record that grants experience points, you can make a Day Job.

Q: When I use my favor points, does it lower my score with that faction?

A: No. Using a favor point does not lower your faction score.

Q: Can I use many favor points from various sources to receive NPC spell casting?

A: Yes. To receive the benefit of a *raise dead* spell at 4th level, you need to gather 10 favor points. The origin of these favors can be from any nation or faction, as long as your current score with that faction is not negative.

Q: Can I use my favor points on NPC spell casting for another PC?

A: Yes, it is worth the same amount as if you used it.

For example: a 3rd level PC gives a favor point (value=600gp) to a 5th level PC (favor value=1,600gp), the favor is still worth 600gp. These "gifts" must be handled at the table.

NEOEXODUS LEGACIES QUESTIONS

Q: I play a cavian/ primedian/ sasori or another race that is grandfathered, what happens to my character?



A: Your character is still valid and legal for play, however these races are no longer available for new characters. You character came through the Mists and joined the community of Saggakar.

Q: Can I still play the NeoExodus adventures I purchased and receive credit for them?

A: Yes, these adventures are no longer available for purchase, but if you own a copy, you can run the adventure and receive campaign credit.

WRITING FOR THE CAMPAIGN

Q: Can I write material for the campaign?

A: Yes, we are constantly looking for new author. Contact us at FirstOnes@FoeLegacies.com

Q: What type of adventure are you looking for?

A: We are looking for any type of adventure: dungeon crawls, exploration, investigative, combat-heavy, or social-heavy. Send us an idea!

13: IMPORTANT LINKS

FOE LINKS

First Ones Entertainment Website

CAMPAIGN LINKS

Our Facebook Community

The <u>Campaign Toolkit</u>, available for free from RPGNow

